COLLECTING WITH ____

Issue 26

December





COLLECTING WITH MARX

SUBSCRIPTION RATES: \$18.00 per year
All subscriptions will be mailed on the same day with the same amount of
postage to avoid unfairness in delivery. Mail dates will be the fifth day of
every other month.

WITH EVERY SUBSCRIPTION comes a free ad of no more than 35 words with each additional word costing 10 cents.


CLASSIFIED ADS are 10 cents per word with a \$3.00 minimum and no maximum. Columns available are: Buy, Sell and Trade.

WE RESERVE THE RIGHT at COLLECTING WITH MARX to print or not print anything that comes into our office.

INCLUDE YOUR NAME, address and phone number with every ad or article. Nothing will be printed about you that you do not designate. If you do or don't want your name on an article or other submission just say so.

COLLECTING WITH MARX is not responsible for any errors, accuracy or problems you may have with advertisers in this newsletter. All photos, cartoons and articles will not be returned.

Collecting With MARX
7475 E. State Hwy YY
Springfield, Mo. 65802
417-866-1068
6-10 P.M. CST or leave message
FAX # 417-866-1068
Copyright 1998





Louis and Lauren having a good time playing on the handcar at Strasburg. Boy these trains are really big at the Pennsylvania Railroad Museum

A lot has taken place the last couple of months. We made the trip to York in October and were able to obtain a couple of number series cars. The only series I have left to complete are KC Southern Cabooses, Fruit Growers Express reefers, and Pacemaker NYC Boxcars. Of course these are the three toughest cars to obtain. Will Dukes found the last B&O caboose I needed and was kind enough to offer it to me. If any of you have extras of the ones I need please let me know.

At York show and tell one of the highlights was a close to mint boxed airport complete with all the inserts. What was unique about the set was that it not only contained the two small airplanes but also included a 6" wing span plane in two tone green. The cardboard insert had a place for the tower and everything had its own place. The first one I have been fortunate enough to see in that kind of condition. There were a few R&D or factory hand painted pieces which are always a thrill to see and most in attendance brought a piece to show off or at least share with the rest of us. Allan Miller had yet another large ride-on type vehicle I had not seen before. All in all a great show and tell.

I also was able to obtain from a friend a tin set by MARX "Made in Mexico". It's a five piece set very similar to the Mexican MARX that Jerry Cirinelli had at show and tell a few years back. I have a

picture of a set box which might have held this very set.

Don't ever let anybody tell you it's impossible to find anything anymore! I was in the blue hall at York and walking through with my son Louis MARX on my shoulders. I came to a table with all MARX stuff on it. Upon closer inspection the table contained only MARX tenders and cabooses maybe a few very common cars besides. Everything was priced at \$15.00 per car and nothing on the table was worth more than \$5.00, if that much. I touched one of the tenders in the back just to humor the woman running the table and when I did a wedge tender rolled out from behind another tender. The tender said "Nickle Plate Road". The very uncommon 6" tender was the same price as the rest of the cars and I was able to get it for \$5.00 less than the others. My kind of find!

As many of you remember Ian Paterson, a long-time MARX collector passed away after a long time illness. He contributed greatly to the hobby and we will all miss him. After he passed away his family sent me a catalogue from the Auction house that sold his collection at auction. I was the successful bidder on one lot and it happened to be a great one. I bid on the lot because of several tenders Ian had. There were a couple of sets and several odd pieces. I purchased three tenders that completed sets I have. Several toy pieces including two different colored plastic floor trains, two mint boxed pressed steel floor train pieces and the boxed pioneer set some of you may be familiar with. These are all English pieces and I feel very fortunate to have obtained them.

It's such a pleasure especially at this time of year to be a MARX collector. Friends and fellow MARX collectors bring much to make us have that warm fuzzy feeling that makes it all worth while. It is my distinct pleasure at this holiday season to thank each and every one of you for allowing me to come into your homes six times a year to share with you a little more of the MARX happenings. Merry Christmas to all of you and to all a happy train collecting season!

Max

JOYLINE 106 E AND 106 F DUMMY By: James A. Norton

At the October 1998 meeting of the MARX collectors club, held in York, PA, a discussion was held concerning the 106 E and F and what coupler was used to connect the two. Greenberg's Guide to MARX TRAINS, Vol 1, page 46 shows a photograph of the two engines coupled together. I believe that both engines should have a tender as the coupler is constructed to permit matching with a tender. Photo 1 shows the two connected. The pair cannot be operated as shown in the Greenberg book because the coupler slides off the draw bar of the forward engine.

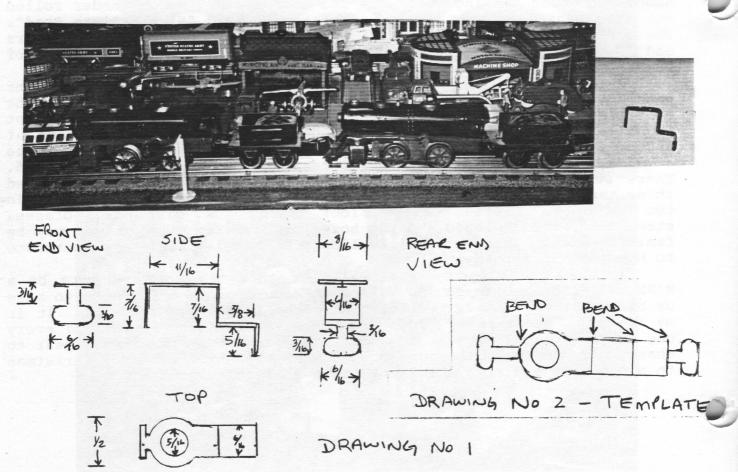
The description given of 106 F is accurate. The motor housing resembles a wind-up case except it is engraved "PAT No 1,621,266" on the right side. Looking at the motor from the bottom, where a spring would be in a wind-up, is a bell. If you should be lucky enough to find one, do not pass it up a "home made" item until you examine it

thouroughly.

Perhaps harder to find than the 106 F is the coupler. It is made of sheet metal at about the same guage as the boiler. Photo 2 is a picture of the coupler. Note how the coupler is "stepped" to permit coupling with a tender. The front (or left side) is a "tab" that mates with the Joyline coupler. The right end (or lower tab) fits in a seat on the pilot of the 106 F.

Drawing No. 1 is approximately true size and the dimensions given are reasonably accurate. A reproduction coupler could easlily be made from light weight sheet metal. Or, a long shank Joyline coupler could be re-built to fit the dimensions. Drawing No. 2 is a template that

could be used as a pattern for forming the coupler.



We have been away visiting one of our daughters and, regrettably, missed the MARX Show and Tell Meeting at York. I also missed finding some MARX treasures and meeting old friends at the York meet.


The last few months have not been unrewarding, though. I visited the Allan Millers and their wonderful MARX collection at The Kruger Street Toy & Train Museum in Wheeling, West Virginia. MARX enthusiasts should not miss.


Enclosed are photos of some interesting MARX finds. The first picture is of an all green tow truck not listed in the April 1996 CWM issue. The body and bed are green and the windshield square. There is a crank and the price was low.

Next is a LUMAR floor train gondola. Not only is it a scarce New York Central but it is blue on a blue base. Is the blue base common?

Last is a 1939 **Piggy Back Airplane** that I picked up last spring. There are still interesting items out there at reasonable prices.

Donald I. McLeod












MERRY AND HAPPY HOLIDAYS FROM CARMARX

Our trip to York was a lot of fun and we enjoyed seeing all of our friends. Seems like York is becoming the gathering place for the MARX community. I'll not comment more on the trip because I'm sure Marx will.

Anyway, one thing is becoming more obivious. The states are looking at the train collecting hobby more and more as a business enterprise. For the commercial vendors this has little impact, but to those of us that still consider it a hobby it is becoming more and more complicated. Here in the midwest the coalition of seven states to pass retail information back and forth is proceeding. At York, there was a warning by the York Police that venders would be required to buy a "Peddlers Permit". I strongly recommend that we start discussing this with our locally elected officials. There should be some procedure to separate the commercial side of the hobby from the average collector.

Hope the holiday and gift giving season brings health and happiness to all and that one in a million MARX trains becomes yours.



Recently I was looking through Greenbergs set book and noticed 2 holes in the emblem on the MARX Fighting Squadron helmet with holes in approximately the same area. I suppose they were for ventilation but interesting to wonder about the purpose of the holes.

I have enclosed photos of the helmet and military area on my layout. - Norman Goff.

I found an interesting MARX aet in the box at a Mall in Adamstown on Thursday before the train show at York. It has a CP type loco that has a black boiler front and pilot. Decaled grill and plain glass headlite. A RED boiler and a black cab with a gray fire box. Also the blue side boards by the boiler with the blue Canadian emblem, yellow #3000 and yellow outline. All the cars are 4 wheel, and the motor is a H wheel with black 10 spoke wheels. No pilot wheels on loco. The tender is the CP style with the blue back ground and yellow lettering and yellow outline stripe. The cars are common cars. #555 Northern Pacific hopper, blue exterior and red interior, on red Montclair coach with stippled window shades and a #556 caboose. Also 8 curved and 4 straight track and a #709 transformer. Unfortunately the set # is faded. I can just make out what I believe is 3427 and what looks like 2 letters. Set about C-8. Bob Thomas.

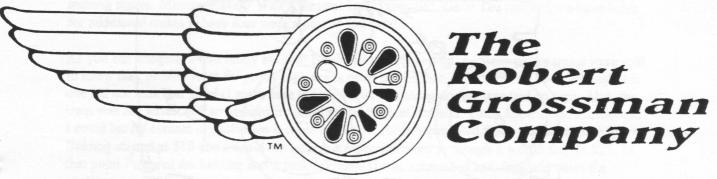


I'm writing to let you and the collectors know that now is the time to buy those Greenberg Marx books published by Kalmbach. I wrote to both companies, asking for help in locating a copy of "Collecting Marx Trains, Volume 1" by Eric J. Matzke. The letter I received from them bordered on the ridiculous. They said that they didn't know it was so hard to find, etc.

I talked to a large book dealer at the San Antonio train show two weeks later. The dealer was upset, because at the East Coast shows, he sees the "folks from Sykesville", selling the books the books he is told are unavailable. He was then told that no more Marx books were going to be printed.

I've purchased two of each of the books that remain. The "Accessories Guide" is out of print, according to Ron's Books and Amazon.com. I bought two copies recently at the "Gandy Dancers" train store in Chamblee, GA. They still have two or three copies, if anyone cares to order from them. Do you think it would do any good for the subscribers to write to the publishers?

Robert J. Casares



1967 CHELFORD RD. RICHMOND HTS. OHIO 44143 PHONE # (216) 738-0602 FAX # (216) 738-0603 NEW MARX TRAIN PARTS CATALOG \$ 4.00

MARX COLLECTORS CONVENTION

The Kruger Street Toy & Train Museum in Wheeling, West Virginia will be hosting a MARX Collectors Convention on June 4-6, 1991! For more information, contact us at: 144 Kruger Street, Wheeling, West Virginia, 26003. Phone: 304-242-8133. e-mail Museum@ToyAndTrain.com

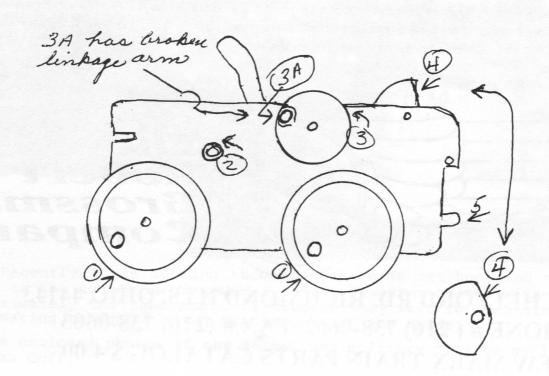
MECHANICAL MOTOR

- 1. Tinplate spoked drive wheels, all 4 wheels have holes where drive rods would have been rivited (boss).
- 2. Brass (threaded) collar for screw in key.
- 3. Round wheel w/boss rivit holding some kink of linkage arm. 3A. Driven from cluster gear (just forward of brake).
- 4. Odd shaped wheel driven by shaft that usually turns abrasive wheel for sparkler.
- 5. Tabs on front of motor sideplates that usually hold motor crosspiece have never been bent. Has ringing bell, but no governor inside bell.

Do you know what power unit this came with?

Also an electric motor, pre-war w/no R.C. reverse unit, cast metal drivers, 3 pc pick-up assembly, steel shoes & shoe springs, axle bearings are notched where side frames hold them from turning. They are free to turn, but these side frames don't have the tabs to keep them from turning. This motor has a motor crosspiece same as 898 type loco, never been removed, no marks on tabs. Could this be from a low-priced economy set?

Any help on these motors will be appreciated. --Vince Baniewicz.



I "dream" of attending York, "but" it's <u>miles</u> away. Has anyone taken pictures or movies? Would be interested in buying a VCR tape.

Attend the Lincoln NE TCA show 8 hours and driving across NE just to be there. The first large show I have attended. Enjoyed myself but not alot of MARX. Was able to buy a 333 loco and 3 passengers. Silver Santa Fe (2) 3152, 3197. One dealer had MARX and all cars were sealed in vacuum packaging. I'd like to be able to get a better look at what I'm buying. Is this normal packaging? There was a lot of Lionel, AF and etc, T-shirts. No MARX. Is there anyone that makes Marx collector stuff?

Need: a 3991 tender for my 333 also back wheels and axes for a 1829 locomotive. Thanks. Happy Training to you all. Train Lady. Norma Obermiller, 308-327-2813 phone or HC81 Box 99, Rushville, NEB.

69360.

Good to see your family and others at the recent York meet. The meeting Thursday nite was great as usual. Lots of neat goodies people

have found over the past year.

I've been thinking about a chart of some kind geared to color's and variations involving the two wheel hand truck, small metal bench and the airplanes. I'm afraid my collection of these items is rather limited. Do you or any other member have a collection they could refer to and compile such information in a future issue? Maybe something along the lines of the plastic tracter list Duane Ford put together. Happy Hunting. John Torgerson.

I'm puzzeled by the $\underline{\text{very}}$ high prices on new MARX by the Flynn's Guess it's okay if they can get it. Ben Bittner.

After having subscribed to <u>Collecting With Marx</u> for several years I thought I would write and let you know how much I enjoy the publication. It is great having a publication specifically devoted to the trains and toys I enjoy the most. Like many collectors I started collecting Marx trains because that is what I had as a kid.


I also want to tell you about a find I had earlier this year. My wife Linda operates an antique shop (in which we also have trains) and so we often go to antique auctions searching for items for the shop. We were at an auction for which trains were not advertised. As I looked things over before the auction started I spotted a small cardboard box with a Marx tin train with four wheel cars. The train pieces had been ignominiously dumped into the box. They were rather dirty but in pretty good condition. As I looked through the box I found a red 494 0-4-0 locomotive. It had two missing drivers, but I could replace the whole motor unit with an identical one. There was a red tender, a 566 reel car with the original string, a 550 wrecker car, a wheel car, and, of course, a caboose and the usual pile of track and a transformer. Altogether a nice find. Oh, and a couple of flatcars with missing stakes. Missing stakes? Wait a minute! Could they be? Yes!!! The cars did not have holes for additional stakes. These flats were a pair of rail cars!

As you can imagine, I was really excited! But I had been to enough auctions where trains were sold to know they usually went for pretty high price, often higher than collectors will pay, although this one did not look that good (I made sure the engine with missing drivers was laid on top). Also, the train was not advertised so perhaps it would not be in great demand. Linda knew I was excited and I could barely contain myself when it came up for bid, both hoping and fearing what might happen. Bidding started at \$10 and I could not believe it when it looked as though it would stop at \$25. At that point I entered the bidding and it took off again. I was astonished and delighted when the auctioneer said "sold" and the train was mine for only \$50. Apparently no one else in the room knew just what was in the box. I took the train home, cleaned it up, replaced the motor in the locomotive, and it looks good. There are still exciting finds out there!

Sincerely,



R&D Army Pistol in box -- Larry Chernow.



Boxed soldier of Fortune set -- Bob Rosenberg.



Box for Plastimarx train set.



Boxed Mint Sol




MARX roller skate





Truck t

AND TELL




of Fortune -- Tom Moran.







R&D caboose -- Glenn Johnston.



Deluxe plastic Canadian Pacific Black Hopper -- Bob Grossma



Made in Cuba truck for truck train -- Bob Rosenberg




nd English military #5 tank.



- Bob Rosenberg.



Engine - tender for Green Link set.



Floor train plastic injection mold.

The Toy Train Department A review by Al Osterud of the two books from Windmill Press

Windmill Press has issued two books of toy train Christmas catalog pages. Volume 1 was issued in 1996 and covered the Sears catalog from 1950 through 1969. Volume 2 has just been issued and covers Montgomery Ward's pages for the same years. While both books are very neat, some portions of the Sears book have previously been covered by other publishers. The Ward book, however, covers completely new ground. No publisher has done anything on Ward's catalogs before this. While some of the Sears original Christmas catalogs are hard to find, some of the Ward catalogs approach being impossible. And they are all here! In order!

These books are invaluable to the Marx collector. The Lionel and Flyer fans have the manufacturer catalogs. We Marx collectors have had very little that will actually accurately date the trains. The combination of these two books opens the door to a level of information we have not had before.

Some comments on the two books follow:

Looking at the 1950, '51 and '52 Sears catalogs, you will note both the 6000 Southern Pacific F-3 diesels (1950 & 1951) and the 1095 Santa Fe E-7 diesels (1952) are clearly pre-production prototypes! The lead time on the catalogs was long, and the final product obviously was often not done at deadline time.

You will also note it appears Sears spent less money on illustrations than Ward did. Sears often used illustrations over, even if the pre-production illustration from the first year was incorrect. The Girard Whistling Station is a good example. Sears did not re-draw it, even though the location of the terminal posts was changed from the prototype. From 1956 on, an altered 1955 Oak Park illustration was used. Page 371 of the 1958 Sears catalog shows a 666 set where the negative was turned over to get the train facing the other way from the prior Fall & Winter catalog, and then the lettering was fixed by hand. Ward appears to have re-drawn almost everything every year.

The 1953 Sears catalog shows a Santa Fe E-7 diesel set on page 244. This was a western region catalog. A page from an eastern catalog from the same year is shown in Windmill Press' Boys' Toys book, and it has the New York Central E-7 diesel. Otherwise the rest of the sets on the page were identical.

A very subtle pre-production prototype is shown for 1955. It appears in both catalogs, but Ward's picture is clearer. The very first 666 locomotive was designed to have a boiler front that was flush with the locomotive body. But the designers forgot to leave room for both the smoke unit and the headlight bulb. (There was only room for one or the other.) The solution on the first few engines was a section of pipe the same diameter as the boiler as a spacer. Very quickly that extension was included in the boiler front casting, the bell platform was extended back to the boiler, and the protruding front carried on to the end of Marx production. The 1956 catalogs show the revised boiler front.



Both Sears and Ward had a pre-production William Crooks to work from in 1957. Sears did re-draw it for 1958 (perhaps the changes were just too great).

The 1950 Ward catalog shows a Rock Island tin litho diesel. Was this the Unique unit, or is it a pre-production alternate to the #21 Santa Fe. I think it was another road name for the Marx FT diesel that never made it to production.

The 1955 Ward C&O switcher is one we only saw at one of the Marx archives auctions. Why was the C&O unit never produced? Which engine was actually packed with Ward's sets, a Santa Fe? Does someone have this Ward set and can they enlighten us?

My favorite train set of all appeared in the 1952 Ward catalog, and unfortunately never existed. The 1952 Santa Fe Diesel freight set with scale cars and 7 plastic buildings is a stunning set. (The original catalog picture is in color which makes it even more striking.) Unfortunately, a careful reading of catalog numbers from 1952 and 1953 reveals that Ward's photographer or artist mixed up the contents of the sets shown on pages 178 and 181 for 1952. The scale truck cars came with the NYC 333 set on page 181, and the Santa Fe E-7 set on page 178/179 was packed with the high truck cars. (How much trouble do you think the photographer was in after that!)

Ward carried Varney HO in 1956. In 1957 the Marx HO trains were ready or nearly ready, and appeared in both the Sears' and Ward's catalogs. The extent that Marx copied Varney's diesel is readily apparent from Ward's book. (In spite of all of the press to the contrary, the vast majority of Marx HO trains were made in Girard, Pennsylvania.) Sears offered the Marx HO line with Marx HO track. In 1958, and perhaps 1957 as well, Ward refused to accept the Marx HO track (smart call in my opinion), and offered their sets with Atlas track. The Marx name on the HO trains did not appear in Ward's catalog until 1959 when they capitulated and offered the Marx track as well. Perhaps the price difference with Sears was too much for Ward to continue to pack the better track.

This is just a hint of what lies between the covers of these two books. A couple of cautions: Comparing prices from year to year and Sears to Ward is still not easy, because prices in West Coast catalogs were generally higher than in other parts of the country. And, as noted above, just because it appeared in the catalog, does not mean Marx actually made it!

These books are available at many hobby shops. Or you can order them direct from the publisher for \$19.95 each plus \$4.00 shipping per order plus sales tax if applicable, from:

The Windmill Group P.O. Box 56551 Sherman Oaks, CA 91413 Credit Card Orders (800) 470-5540

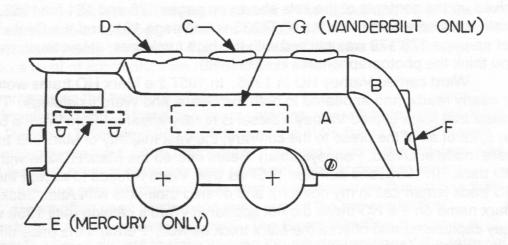
I have been trying to talk editor and publisher Tom Holland into doing the 1940's next!

MARX REMARKS-PART II

By Art Bink

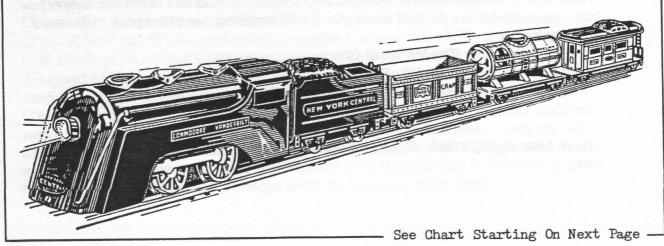
In the last installment, I told how attending six different Marx auctions resulted in my acquiring 34 distinctive variations of the Commodore Vanderbilt and Mercury locomotives. The chart which follows indicates the features of each loco.

A word about the chart: Because of its size it had to be printed on three separate pages. For easy reference, the first vertical column on each page (numbered #1 to #34) indicates the 34 locomotive variations. The composite illustration shown below represents either a Vanderbilt OR a Mercury loco.



There are additional minor differences for which no columns exist since it is felt that these are not of major external cosmetic or functional consequence. An example would be the shape of the headlight lamp bracket resulting in a vertically or horizontally positioned bulb.

If any of you out there have a Commodore Vanderbilt or Mercury that is not on this list, if you let me know, I will send you a copy of the updated list. This may result in a list of 134 locomotives instead of 34, knowing Marx!



4	BCDY COI	OR	HEAD:	LIGHT	SMOKESTACK RIM	SMOKESTACK		SPARKLER LEVER		
#	A (BODY SHELL)	B (FRONT)	RIM	LENS TYPE	COLOR	TYPE	MOTOR	SLOT (for engagement o sparkler)		
1	chrome plate	chrome plate	tin plate	dotted glass	black	ORPH	EL	next to smokestack		
2	chrome plate	black	plate	plain glass	black	ORPH	EL	same as above		
3	flat silver paint	chrome plate	copper	dotted	tin plate	ORRP	El	no sparkler		
4	dark blue	chrome plate	copper	dotted	tin plate	ORPH	EL	no sparkler		
5	black	chrome	black	plain glass	copper	ORRP	EL	no sparkler		
6	black	chrome plate	black	plain	tin plate	ORRP	EL	next to stack (no sparkler)		
7	black	black	tin plate	solid metal	tin	ORPH	WU	none		
8	light blue	light	tin	solid metal	tin	ORPH	WU	none		
9	light	light	tin	solid metal		SC	WU	none		
10	blue grey	grey	tin	plain	tin plate	ORPH	EL	none		
11	red	red	tin	solid metal	tin plate	ORPH	WU	sparkler but		
12	black	copper	black	dotted	copper	ORRP	EL	none		
13	black	plate	tin	solid metal	tin plate	ORPH	WU	none		
14	copper	copper	plate	none	black	ORPH	WU	sparkler but		
	Labia		tin plate	none	tin	ORRP	EL	no slot		
1.5	flat silver	flat	tin	9.50.00	plate tin	ORPH	WU	none		
17	paint black	silver	plate	none	plate tin	1 613		leane 1 11 i		
	20.10		plate	none	plate	ORRP	EL	sparkler but		
18	red	red	plate	none	plate	ORPH	WU	no slot		
19	black	black	plate	none	plate	ORPH	WU	no slot		
20	black	black	plate	none	plate tin	ORPH	WU	no slot		
21	black	black	plate	none	plate tin	ORPH	WU	no slot		
22	black	chrome	black	none	plate	ORRP	EL	none		
23	black	chrome plate	black	none	tin plate	ORRP	EL	none		
24	red	black	black	none	tin plate	ORPH	WU	none		
25	red	red	tin plate	none	tin plate	ORPH	₩U	sparkler but		
26	black	black	tin plate	none	tin	ORRP	EL	none		
27	black	black	tin plate	none		sc	EL	none		
28	black	black	black	none	tin plate	ORRP	EL	none		
29	green	green	tin plate	none	tin plate	ORPH	WU	sparkler but		
30	grey	grey	grey	none	tin plate	ORRP	EL	none		
1	olive	olive	olive	none	tin	OREP	EL	none		
32	flat silver	flat	hood	8.2923	plate tin	ORPH	WO	sparkler but		
33	11	mottled	tin	none	plate					
	black mottled	black	plate	попе		SC	WU	sparkler but		

MARX REMARKS

(Continued)

NOTES

SMOKESTACK TYPE

ORRP - Open Rim/ Red Plastic

ORPH - Open Rim/ Plain Hole

SC - Solid Cap (Closed Stack)

MOTOR

WU - Wind - up EL - Electric

STOP/GO LEVER SLOT

When 'on top of cab' is designated, this means lever and slot are atop boiler, between smokestack and dome 'D', slightly offset to 'passenger' side.

NAMEPLATES

'Copper' also includes a 'brass' color as the shade varied through the years.

Continued Next, Page

REMARKS

(Continued)

Commodore Vanderbilt Locomotive

Mfg. 1934 to 1950

34	33	32	31	30	29	T	28	2	26	25	24	23	22	22	28	19	18	77	16	15	14	13\	12	F	10	9	00	7	6	S	4	W	10	Н	*
8 5	8	2 on top of cab	none	none	of cab	3	попе		попе		0,0	none		on top of cab	on top of cab	on top	of cab	ваоде	on top	попе	on top	on top	none	of cab	none	on top of	on top of	on top of	попе	попе	none	none	попе	попе	STOP/GO LEVER SLOT
	_	plate	plate	plate	plate	_	tin	plate	tin	none	попе	tin plate	plate	none	попе	tin plate	попе	tin	tin plate	tin plate	black	попе	copper	none	попе	none	none	none	none	none	none	none	none	попе	DOME
tin					+	+	1		100 at 11	plate	red	tin	plate	_	-	plate	plate	plate	plate	plate		none	copper	попе	попе	none	попе	none	попе	попе	попе	none	none	попе	DOME
50	по	ро	ро	e no	e no	1	. no	ро	по	то	B	à	ро	по	ро	по	DO	по	no	по	00	no	ро	по	yes	no	од	no	по	то	סמ	од .	yes	yes	GRILLE DECAL ABOVE HEADLIGHT
300	edod	none	copper	copper	1000		copper	black	black	попе	none	copper	copper	none	none	none	none	copper	none	copper	none	copper	copper	none	grey	copper	copper	copper	black	copper	copper	copper	grey	grey	E (or G) COLOR (SIDES)
none	none	black	copper	copper		black	copper	black	black	попе	поде	reddoo	copper	copper	попе	black	black	copper	black	copper	black	copper	copper	none	black	copper	copper	copper	black	copper	copper	copper	black	black	COLOR (FRONT)
hook	slot	slot	alot	alot	hook	Swing	hook slot	glot	slot	slot	slot	hook	STOT	slot	slot	Surtage Surtage	slot	slot	pin	slot	slot	Blot	type	type	type	slot	slot	slot	slot	slot	slot	slot	slot	hook	COUPLER
ро	ро	ро	7	Joo	+	ро	уев	yes			20 10	yes	400	DO		00	ДО	000	DO	yes	DO	ДО	yes	no	yes	по	20	по	yes	уев	yes	yes	yes	yes	ELECTRIC REVERSE

34	33	32	37	30	29	28	27	26	25	24	ধ	22	12	28	19	18	77	16	15	11	13	ĸ	E	10	9	8	7	O/	. 5	4	u	2	٢	**
edod	none	none	впопе	none	попе	none	none	none	none	yes	none	non e	none	none	none	попе	none	none	none	none	yes	none	none	none	yes	yes	yes	none	попе	none	none	none	none	WECHANICAL WHISTLE
попе	none	none	none	none	none	none	none	none	none	none	SPECIAL-FOR SIDING SET L-117 Track Layout		none	попе	none	none	Jan. 10, 1940 No. 597	none	JAN. 10, 1940	none	попе	none	none	none	none	635-J	635	# 15	15-B	none	none	none	s-7; 5-27-46	NOMENCIATURE PRINTED ON AT FACTORY
попе	forward &	none	попе	попе	попе	none	попе	попе	none	попе	red lewer in front of drive wheel to lock reverse in & out	none	none	попе	попе	none	none	none	none	none	попе	none	none	none	none	none	none	none	none	none	none	none	none	SPECIAL
уез	уев	yes	по	no	уев	по	по	no	g	DO	yes	EG.	ро	g	по	yes	yes	уез	yes	yes	до	ро	no	до .	yes	yes	yes	уез	yes	yes	yes	yes	yes	PROCURED FROM MARX AUCTIONS?
Ψ	Α	Ψ	V	Ψ	٩	Ψ	Ψ	4	٧	4	4	٧	٧	A	٧	٩	Ψ	٧	Ψ	Ψ	Ж	K	М	И	М	Ж	М	м	М	М	м	М	. м	MERCURY (M) OR VANDERBILT (V) TYPE?
DO	ро	yes	уев	уез	yes	уез	yes	yes	DO	DO DE	уев	yes	B	0.0	уев	no	yes	yes	уез	уез	yes	yes	по	уев	yes	yes	yes	уев	yes	уев	уев	yes	yes	HAND- RAILINGS?

MARX (Continued)

REMARKS

Mercury Locomotive Mfg. 1938 to 1952

FOR SALE

1.	#333 Steam Loco & NYC Die-Cast Tender	C8	\$125
2.	#1829 Smoking Loco & #961 Santa Fe Slope-Back Tender		
3.	#494 CP Loco Chrome Cab & 8 Wheel Wedge Tender		
4.	#13079 Black LNE Hopper — 3/16" Scale (Earliest Version)	C7	\$75
5.	#33773 B&M Black Flat Car — 3/16" Scale (Earliest Version)		
6.	#901 WP Diesel Dummy A&B Units — Yellow and Gray		
7.	#54099 MoPac Orange Stock Car (Rare) - Cat Walk Corner Ch		
8.	#4528 Erie Farm Tractor Flat Car — Original Red Tractors	C7	\$50
9.	#5545 CB&Q Maroon Flat — w/2 Burlington Trailers		
10.	#1951 Plastic 8-Wheel Tender — Rare NYC Lettering		
11.	#425 Circuit Breaker — Decal Excellent		
12.	Outfit #24522 (3/16-Scale Plastic Freight Set)		
	#400 Black Steam Loco & #1951 Black Santa Fe Tender		
	#2532 Green Cities Service Tank Car		
	Gray NYC Crane & Erie Maroon Flat w/railings		
	#467110 Orange B&O Box Car		
	#13975 Yellow ATSF Cattle Car		
	#347100 Gray Penn Gondola		
	#4556 Red Southern Pacific Caboose		
	Set Box	C8/OB	\$250
13.	Outfit #9616 (4 Wheel Plastic Set)		
	#558 Black NYC Diesel Switcher		
	#467110 Red B&O Box Car		
	#357100 Gray Penn Gondola		
	Red NYC Caboose		
	Rare Brown Girard Tin Station (Missing Roof)		
	Track, Transformer, Plastic Accessories — Set Box	C7/OB	\$150
14.	Set — #400 Plastic Mechanical Smoke Bulb Loco		
	#551 NYC Litho Top Tender — 6" Tin		
	#28500 Green Lehigh Valley Hopper — 6" Tin		
	#174585 NYC Pacemaker Box Car — 6" Tin		
	#20102 NYC Caboose — 6" Tin	C8	\$175
Plast	ic A Wheel Freight Cars		
15.	Erie Dummy Searchlight Car — Blue Generator	C7	\$50
16.	Erie Tractor Flat Car — No Tractors		\$23
17.	#174479 Green NYC Box Car	C8	\$25
18.	Blue Marlines Box Car — Cat Walk Corner Chipped		\$25
19.	#3280 Orange SFRD Box Car	C8	\$25
20.	Allstate Motor Oil Tank Car — Deep Blue	C8	540
21.	#C-350 Brown Monon Caboose		\$40
22.	#18326 Turquoise NYC Caboose — Smokestack Broken	C7	\$40

FOR SALE

Set #4209 (4-wheel plastic), 490 loco, 1951 PC tender, 715100 blue gondola, Pacemaker 'caboose, track and transformer. Box is full view carry case but missing mylar and has some corner tears. Train is C-Norman Goff, 2636 Colonial Lane, Salina, KS \$30.00 Postpaid. 67401.

Five piece Plastimarx set. Plastic 999 BO, tender, two freight cars and caboose. VG \$85.00. Postpaid. Gary Anderson, Box 143, Stephen. MN., 56757. 218-478-2711.

- 1. Milk tank car. RARE! C-8 \$595.00 or trade for Gulf double tank
- Union Pacific boxcar C-8 \$85.00.
- Wm Crooks passenger set. C-8 \$225.00.
- 4. SP generator car, C-6 \$85.00.
- 5. SP maroon, drop center flat, C-8 \$195.00.
- 6. Erie orange flat #4528 with 2 green tractors, C-6 \$295.00.
- 7. Allstate orange power E-7 (okay for shelf) C-5 \$75.00.

Wanted: Mickey Mouse tender and Seaboard "B" unit.

Will Dukes 301-845-8522.

Set # 4209

490 loco

1951 PC tender

715100 blue gondola

Pacemaker caboose

Track & Transformer

Full view carry case but mylar missing, corner tears and styrofoam worn

Train is C8 \$30 Postpaid Norman Goff 785-825-4509

WANTED

1 blue frame Joyline Venice gondola. 1 Blue frame Eagle Eye caboose C-6 or better. Bob Thomas, 549 Elizabeth St., Fremont, Ohio. 43420.

1. KC Southern caboose tin.

- 3. Fruit Growers Express 6" reefers.
 - 4. Pacemaker Freight 6" boxcars.
 - 5. English Green Link Set.
 - 6. English Joyline cast iron engine any color.
 - 7. 6" flat for #5 Army tank.
 - 8. All red 6" 8 wheel log car.
 - 9. Red 994 style engine and tender.

Marx Claussen, 7475 E. State Hwy YY, Springfield, MO., 65802. Call 417-866-1068 evenings 6-10pm central.

MY GRADING SCALE

- C-1 Worthless except to recondition.
- Poor Rusty and /or scratched good for parts.
- Fair Desirable only til another comes along.
- Good Played with scratches dings -wear parts missing. Good Played with scratches dings wear.
- C-5
- C-6 Very Good nice collectible much play wear. C-7 Excellent moderate play wear.

- C-8 Excellent Plus very light play wear.
 C-9 Like new very light wear in original packaging.
- C-10 Mint Unplayed with in original packaging.



209 E. BUTTERFIELD ROAD • #228 • ELMHURST, IL 60126 TEL: (630) 941-3843 FAX: (630) 941-3829 • e-mail marxusa@aol.com http://www.choicemall.com/marxtrains/ and http://www.trainexchange.com/marx.htm Adult collectibles - Not intended for children

COLLECTING WITH MARX 7475 E. State Hwy YY SPRINGFIELD, MO. 65802

